(IJRMST) 2020, Vol. No. 9, Jan-Jun

Employability of Machine Learning Algorithms -Cross-Validation Classification Method, Variable Selection Method, the Regression-Based Method Results in the Early Detection and Diagnosis of Thyroid Diseases

Mukul Ganghas

ABSTRACT

Thyroid affliction is a helpful express that impacts the utilization of the thyroid organ that is the thyroid organ [1](Guyton, 2011). The discovery of the thyroid depends on its size. There are four fundamental sorts of thyroids: hypothyroidism (low cutoff) which results because of insufficiency of the thyroid hormones; hyperthyroidism (high breaking point) which is caused on account of the nearness of the thyroid hormones some different option from satisfactory, basic assortments from the norm, most commonly an extension of the thyroid organ; and tumours which can be friendly or can cause malignancy. It is likewise conceivable to have irregular thyroid cutoff tests with no clinical indications [2](Bauer and al, 2013). At present comparable thyroid, infection location was performed by applying diverse Machine learning techniques that are Support Vector Machine (SVM), Multiple Linear Regression, Naïve Bayes, Decision Trees. for this, we are utilizing UCI Dataset for thyroid ailment recognition.

1. INTRODUCTION

Thyroid issues are affected by the thyroid organ, its shape is of a butterfly, the thyroid has basic portions to organize completely sudden metabolic ways during the body. The thyroid organ is found underneath of windpipe.

A little tissue called the isthmus is inside the organ, linking two thyroid projections among all sides. Iodine is being utilized to pass huge hormones.

(IJRMST) 2020, Vol. No. 9, Jan-Jun

e-ISSN: 2455-5134, p-ISSN: 2455-9059

Attribute	Data Type	Value Range
Age	Real	[0.00,0.93]
Sex	Integer	[0,1]
On_thyroxine	Integer	[0,1]
Query_on_thyroxine	Integer	[0,1]
antithyroid medication	Integer	[0,1]
Sick	Integer	[0,1]
Pregnant	Integer	[0,1]
Thyroid surgery	Integer	[0,1]
I131_treatment	Integer	[0,1]
Query_hypothyroid	Integer	[0,1]
Query_hyperthyroid	Integer	[0,1]
Lithium	Integer	[0,1]
Goitre	Integer	[0,1]
Tumor	Integer	[0,1]
Hypopituitary	Integer	[0,1]
Psych	Integer	[0,1]
TSH	Real	[0.0, 0.53]
T3	Real	[.0005,.18]
TT4	Real	[0.0020, 0.6]
T4U	Real	[0.017, 0.233]
FTI	Real	[0.0020, 0.642]
Class	Integer	{1,2,3}

2. Naïve Bayes

Gullible Bayes classifiers are an assortment of request procedures reliant on Bayes' Theorem.

Is anything but a singular calculation yet a gathering of calculations where all of them share a commonplace rule, for example, every blend of characteristics being arranged is independent of one another.

The dataset is isolated into two distinct classifications like element network and reaction vector.

- The component network comprises every single vector that is the only line of the dataset in which each vector includes the gauge of ward highlights.


- Response vector contains the regard of the class variable (expectation or yield) for every vector which is only a column of the element lattice.

2.1 Bayes Theorem

Bayes' Theorem finds the likelihood of an event happening given the likelihood of another event that has happened. Bayes' hypothesis is conveyed mathematically as going with the condition:

(IJRMST) 2020, Vol. No. 9, Jan-Jun

e-ISSN: 2455-5134, p-ISSN: 2455-9059



Step 1: Convert the data set into a frequency table.
Step 2: Create Likelihood table by finding the probabilities.

Step 3: Now, use Naive Bayesian equation to

calculate the posterior probability for each class. The

class with the highest posterior probability is the

outcome of prediction.

SVM

SVM is a managed AI check which can be used for both gathering and backslide issues. Regardless, it's ordinarily used as a dash of plan issues. During this figuring, we will in general plot every datum point factor as some degree in the ndimensional district (where n is the number of attributes you have) with the assessment of each half being the assessment of a decision to sift through. By that point, we will in general play out a depiction by finding the exposure plane that remarkable the two classes strikingly well.

International Journal of Research in Medical Sciences and Technology

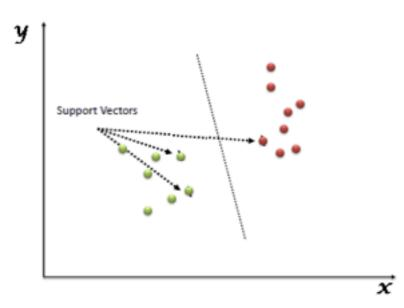
e-ISSN: 2455-5134, p-ISSN: 2455-9059

(IJRMST) 2020, Vol. No. 9, Jan-Jun

Algorithm-I: SVM-RFE [22]

Input: Initial gene subset, G= {1, 2...n} Output: Rank list according to smallest weight criterion, R.

Step 1: Set R= { } Step 2: Repeat steps 3-8 until G is not empty Step 3: Train the SVM using G. Step 4: Compute the Weight Vector using eq (3) Step 5: Compute the Ranking Criteria, Rank = W^2 Step 6: Rank the features as in sorted manner. New_{rank} = sort(Rank) Step 7: Update the Feature Rank list Update R = R + G(New_{rank}) Step 8: Eliminate the feature with smallest rank Update G = G - G(New_{rank}) Step 9: End





Confusion Matrix of SVM

Γ	0	1	2
0	28	5	6
1	1	43	39
2	3	3	1312



International Journal of Research in Medical Sciences and Technology

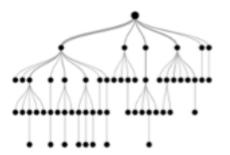
(IJRMST) 2020, Vol. No. 9, Jan-Jun

e-ISSN: 2455-5134, p-ISSN: 2455-9059

Decision tree

The Decision tree is one of the solicitation frameworks. This getting the hang of figuring applies a division and vanquishes system that can also be called as package and thrashing to make the tree. The plans of occasions are related by a game-plan of properties. A Decision tree joins centre concentrations and leaves, where spotlights address a test on the assessments of significant worth and leave address the class of a model that satisfies the conditions.

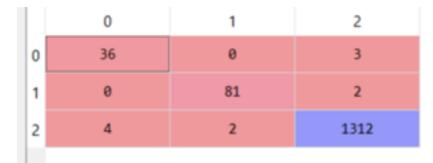
The outcome is "true" or "false" which is only a straight out factor. Benchmarks can be gotten from the most dependable early phase from the root network to the leaf and utilizing within centres around the path as preconditions for the norm, to anticipate the class at the leaf. The tree pruning must be done to eliminate silly preconditions and duplications.



Decision Tree Algorithm Pseudo code

- Place the best attribute of the dataset at the root of the tree.
- Split the training set into subsets. ...
- Repeat step 1 and step 2 on each subset until you Find leaf nodes in all the branches of the tree.

Confusion matrix of Decision trees



-

(IJRMST) 2020, Vol. No. 9, Jan-Jun

-

e-ISSN: 2455-5134, p-ISSN: 2455-9059

Proposed year	Reference	Method used	
1991	25	Expert system oriented methodology	
1998	27	The cross validation Variable selection Regression Method	
2002	32	MLP with back spread Quick back propagation(FBP) Conic segment capacity Neural networks(CSFNN)	
2005	36	Multivariate Analysis	
2008	14 33	Fuzzy cognitive Map(FCM) ESTDD(Expert system thyroid disease diagnosis)	
2009	12	SVM Probabilistic neural networks	
2009	21	AIRS(Artificial Immune Recognition System)	
2009	5	RBF, Back Propagation Learning vector Quantization(LVQ)	
2011	11	Learning vector Quantization(LVQ)	
2011	16	GDA(Generalized Discriminant Analysis),WSVM(wavelet Support vector Machine)	
2012	-44	PCA(Principle component Analysis) ELM(Expert Learning Machine)	
2012	23	Decision tree attribute splitting rules	
2013	26	MLP,RBFN,C4.5,CART,REP	
2014	1	BPN RBF LVQ	
2015	54	MLP RBF SPSS	
2015	52	Levenberg Marquardt Method	
2016	49	LDA(Linear Discriminant Analysis)	

3. CONCLUSION

Ailment analysis expects a noteworthy activity and it is fundamental for any clamouring clinician. The thyroid disease is one such contamination and estimate of which is an irksome point of view without PC advancement. In this investigation paper, the makers have given itemized work that has been done before using counterfeit neural frameworks. Considering the utilization of these frameworks, the makers have endeavoured to show the route for future experts in using fake neural frameworks in affliction investigation.