# DEVELOPING AN INTEGRATED MODEL EMPLOYING MULTIPLE SENSORS BY USING IOT IN THE EARLY DETECTION DIAGNOSIS AND MANAGEMENT OF CLASSIFIED HEALTH MONITORS

Aryaman Chopra

#### ABSTRACT

In our research, we are primarily focusing on developing real-time health monitoring using the IOT technique. We are targeting to measure body temperature, blood pressure, and heartbeat rate using sensors. As we already know, various techniques are wired to monitor patient health. In our proposed technique, we will capture sensor data and set some threshold value. If the value increased above the threshold value, we will send a value as mentioned earlier, including with patient detail to the doctor's phone. So that the doctor can treat him as earlier as possible.

#### I. INTRODUCTION

This paper depicts the structure of a straightforward, minimal effort controller-based patient health checking framework. The pulse of the human is being estimated from the thumb finger using IRD (Infra-Red Device sensors, and the rate is then found the average value of and showed on a PC). This instrument utilizes a straightforward Opto-electronic sensor, helpfully tied on the finger, to give a ceaseless sign of the beat digits. The Pulse screen works both on battery or mains supply. It is perfect for constant checking in activity theatres, IC units, biomedical/human building studies, and sports prescription. This venture utilizes Arduino MCU as its controller. By perusing every one of the estimations of temperature, the pulse will show on PC. The Blood Pressure will likewise show on the PC, and it will remotely show utilizing Wi-Fi. It uses directed 5V, 750mA power supply. 7805 three-terminal voltage controller is utilized for voltage guidelines. Scaffold type full wave rectifier is utilized to amend the air conditioner yield of auxiliary of 230/12V advance down transformer. Temperature, heartbeat, Blood Pressure will be shown on the LCD show, which is associated with the microcontroller, and the showcase is on the PC remotely utilizing the IOT server. It additionally depicts the structure of a straightforward, minimal effort controller-based patient health monitoring framework. The pulse of the subject is estimated from the thumb finger utilizing IRD (Infra-Red Device sensors, and the rate is then arrived at the midpoint of and showed on a PC. This instrument а Opto-electronic utilizes primary sensor. advantageously tied on the finger, to give a consistent sign of the beat digits. The Pulse screen works both on battery or mains supply. It is perfect for persistent checking in activity theatres, IC units. biomedical/human building studies, and sports drugs.

e-ISSN: 2455-5134, p-ISSN: 2455-9059

**Block Diagram** 

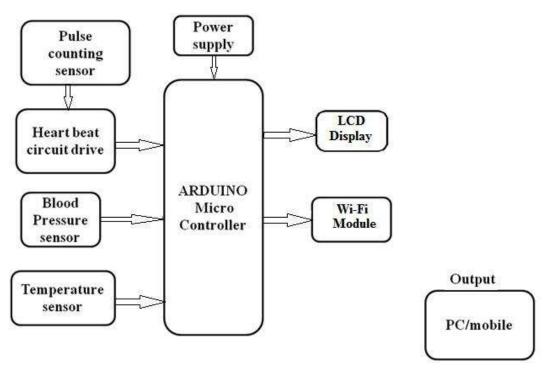

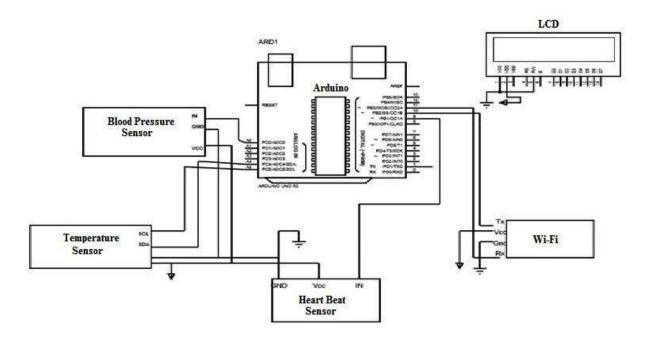


Figure 1 shows the Block diagram of the Human health monitoring system using IOT.

The heartbeat sensor is intended to give a computerized yield of warmth beat when a finger is put inside it. At the point when the heart identifier is working, the topmost LED flashes as one with every heartbeat. This computerized yield can be associated with a microcontroller straightforwardly to quantify the Beats Per Minute (BPM) rate. It chips away at the rule of light adjustment by blood course through finger at each heartbeat whose outcomes are shown on LCD and PC/Mobile showcase. Pulse screen activity depends on the oscillometric strategy. This strategy exploits the weight throbs taken during estimations. An impeding sleeve is put on the left arm and is associated with a pneumatic machine and a weight sensor. The sleeve is expanded until a weight more prominent than the average systolic worth is come to; at that point, the sleeve is gradually emptied. As the sleeve empties, when systolic weight worth approaches, throbs begin to show up. These throbs speak to the weight changes because of heart ventricle compression and can be utilized to ascertain the heartbeat rate. Throbs develop in abundancy until mean blood vessel weight (MAP) is come to, at that point, declined until they vanish. The oscillometric technique decides the MAP by taking the sleeve weight when the beat with the biggest adequacy shows up. Systolic and diastolic qualities are determined to utilize calculations that change among various restorative hardware designers. Free scale Blood Pressure Monitor computes the systolic and diastolic weight by thinking about that systolic weight is around equivalent to the weight estimation taken in the sleeve when a heartbeat with 70% of the sufficiency of the MAP heartbeat shows up while the sleeve weight is over the MAP esteem. Diastolic weight is around equivalent to the sleeve weight worth enlisted when a heartbeat with half of the MAP beat adequacy shows up while the sleeve weight is under the MAP esteem whose outcomes are shown on LCD and PC/Mobile telephone show. For temperature estimation, The MLX90614 Infrared Thermometer Module is a savvy non-contact temperature sensor with a solitary stick sequential interface for association with general microcontrollers. The MLX90614 sensor is intended for non-contact temperature estimations of articles put inside the sensor's cone of location. The sensor is involved in a coordinated ASIC and infrared delicate thermopile indicator. The sensor speaks with an SX20AC/SS-G coprocessor over an advanced SM Bus, which Parallax has modified to disentangle a generally genuinely complex correspondence convention, and results are shown on LCD or cell phone show.

## e-ISSN: 2455-5134, p-ISSN: 2455-9059





#### **III OBJECTIVES**

- 1. Measure and Monitor the human heartbeat pulse rate.
- 2. Measure and Monitor human blood pressure.
- 3. Measure and Monitor the human body temperature.

e-ISSN: 2455-5134, p-ISSN: 2455-9059

## IV COMPONENTS USED

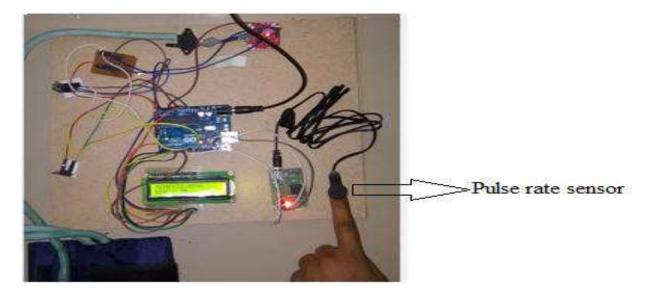
Hardware components:

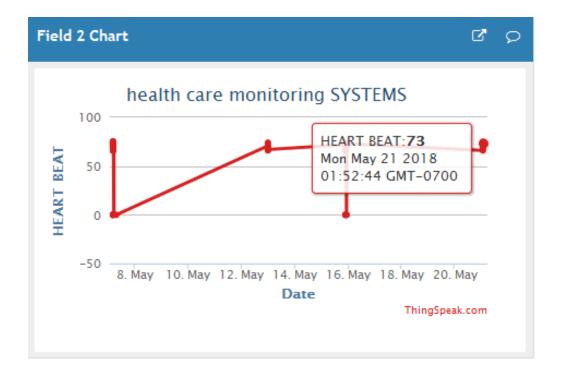
- Arduino board.
- Power supply.
- Heartbeat pulse rate sensor.
- Blood pressure sensor.
- Temperature sensor.
- GSM module.
- Mobile phone.
- LCD display. Software required:
- Arduino uno\_IDE.
- Embedded C.

## V RESULT




e-ISSN: 2455-5134, p-ISSN: 2455-9059





## e-ISSN: 2455-5134, p-ISSN: 2455-9059



## VI APPLICATIONS

- Digital Heart Rate monitoring.
- Bio-Feedback control of robotics and applications.
- Exercise machines.
- Body temperature measurement.
- Body temperature and Blood pressure measurement.
- Designed for Home and Clinical Applications.
- Remote heart rate monitoring applications.

• In Hospitals, patient health is continuously monitored, and the acquired data is transmitted to wired or wireless sensor networks.

## VII CONCLUSION

Thus, the progress in biomedical engineering, science, and technology has made it possible to monitor human health using IOT and various sensors like Heartbeat pulse rate sensor, blood pressure sensor, and temperature sensor for sensing the human health condition, and the results are analyzed under various human body conditions.